

Using the economics of food to reach all students in the age of disengagement

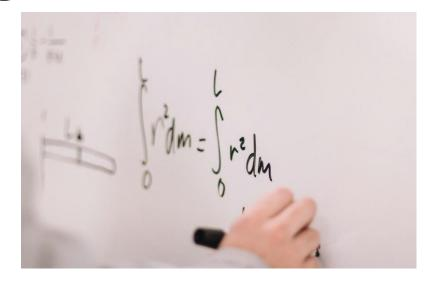
Amelia B. Finaret Invited Paper Session

Food Economics: Reaching new audiences in public health, climate resilience, and development

Our students face many challenges, old and new













Images (clockwise from upper left): Thirdman, Photo by Pixabay, Jeswin Thomas, JÉSHOOTS, Julita, Mohamed Hassan

Students care a lot about the food system, and come from many different disciplinary backgrounds





Image source: Photo by Andy Barbour via Pexels

Image source: Photo by Markus Spiske on Unsplash

Food economics courses that address social problems attract students from everywhere



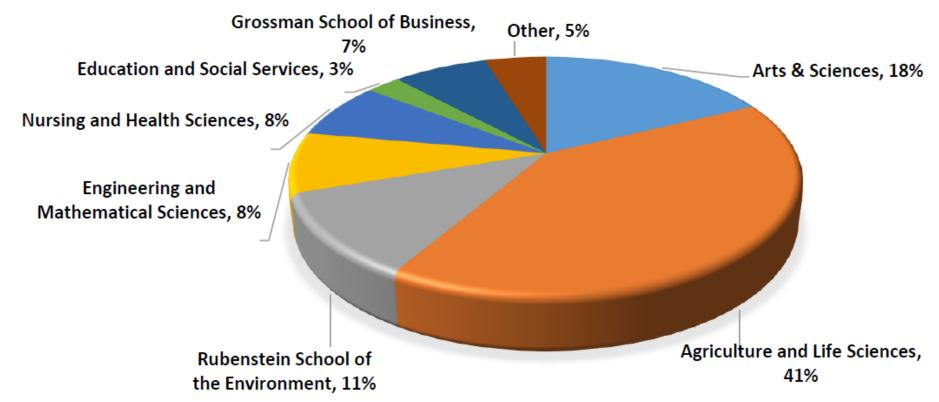
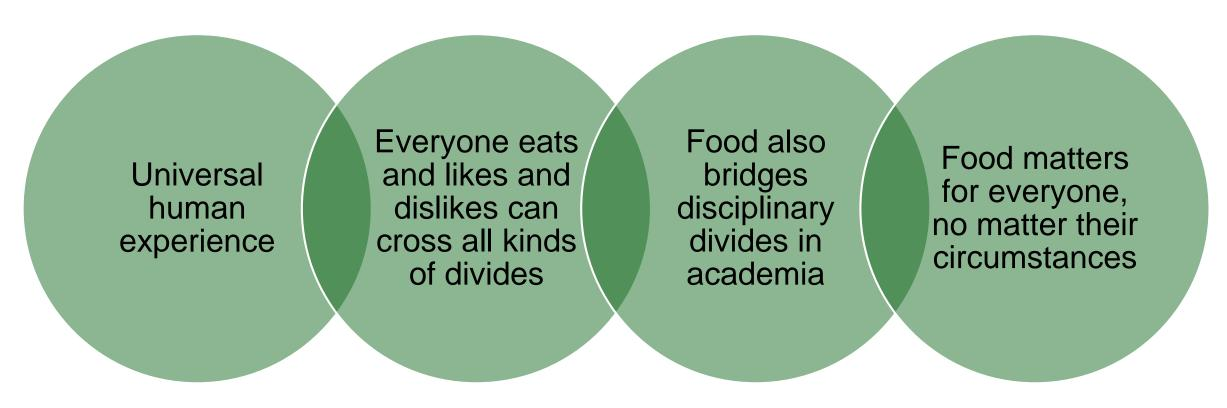


Figure Source: Figure 5, about *U.S. Food, Social Equity, and Development*, a course at UVM. In: Kolodinsky, J. and Tobin, D., 2021. Teaching about Diversity and Racism in Food Systems: An Example for Agricultural Economics and Related Departments. *Applied Economics Teaching Resources (AETR)*, *2*(6), pp.14-24.

Food connects people



Shared interest in food creates space where differences fade, allowing people to connect

Dorfman et al. (2024) argue that agricultural and applied economics is key for solving global problems

- "Agricultural and applied economics has a mission to solve problems, current and future..."
- Interdisciplinary collaboration has always been important, especially with the natural sciences.
- The field added several areas: enviro, health, development, labor, etc.
- The mission of ag econ is problem solving, future-oriented, and interdisciplinary compared with economics departments.

Students are interested in these things, but they often don't know that economics does this!

Source: Dorfman, Jeffrey H., Scott H. Irwin, Munisamy Gopinath, and David Zilberman. "The future of agricultural and applied economics departments." *Applied Economic Perspectives and Policy* (2024).

Higher Ed is seeing increased specialization at the program level, even as schools shrink and close

REGISTER FOR A FRE

THE CHRONICLE OF HIGHER EDUCATION



Sign In

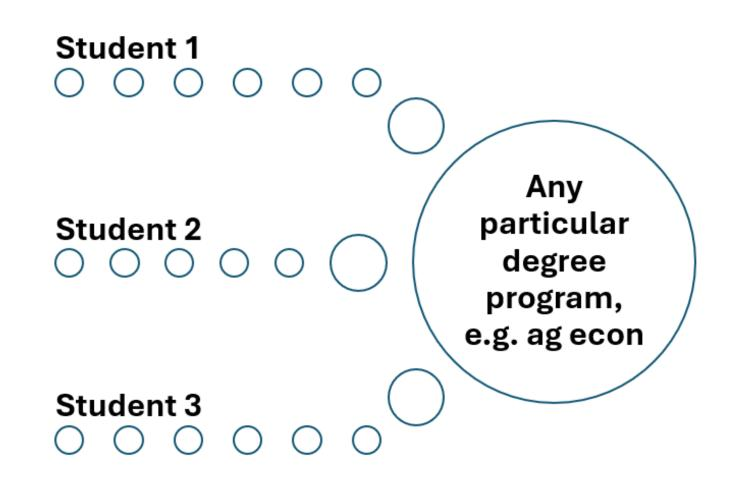
NEWS | ADVICE | THE REVIEW | TOPICS ee | CURRENT ISSUE | VIRTUAL EVENTS | STORE ee | Jobs ee | extstyle ext

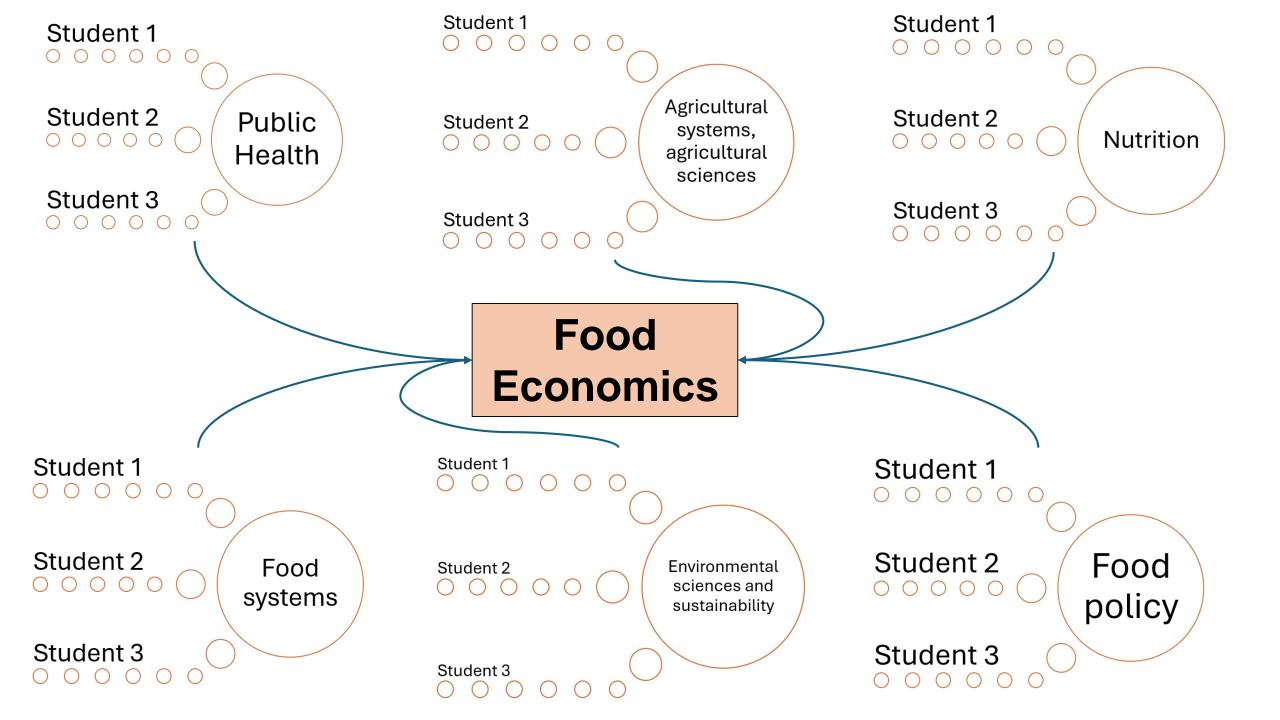


Is Higher Ed Growing or Shrinking?

College closures make headlines, but nearly 23,000 new academic programs have been added over the past two decades.


Any given program may have new or continued challenges recruiting new students





Goals for food economics education

- Use economic models to explain and predict outcomes
- Obtain, use, and explain data on food, agriculture, and nutrition
- Bridge cultural and disciplinary divides
- Prepare students for wide-ranging careers in the food system









News analysis assignments— flexible & good practice

- Find news reports that describe changes to production, consumption, policy, trade, or technology.
- Draw analytical diagrams to represent what is described in the article.
- Explain what you drew.
- Not particularly conducive (yet?)
 to the use of AI tools



FDA increases controls on imported seafood, cantaloupe and canned foods

By News Desk on May 30, 2024

Students are invested and interested in big food news stories around the world

BUSINESS

Grocery price inflation concerns: How small manufacturers are trying to keep food costs down





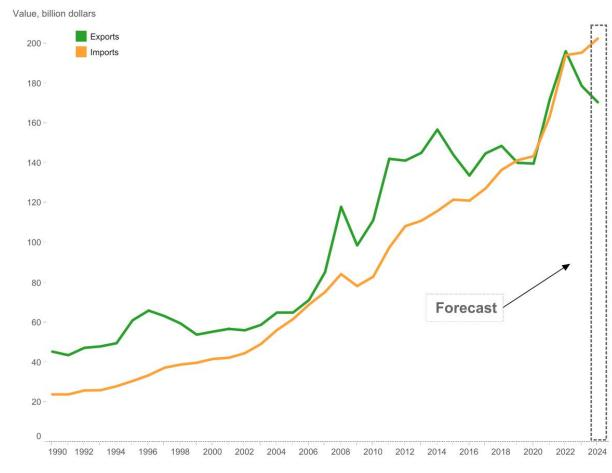




1 of 2 | FILE - Palestinians line up to receive meals at Jabaliya refugee camp in the Gaza Strip, March 18, 2024. The head of the United Nations World Food Program says northern Gaza has entered "full-blown famine" after nearly seven months of war between Israel and Hamas. But a formal — are Read More

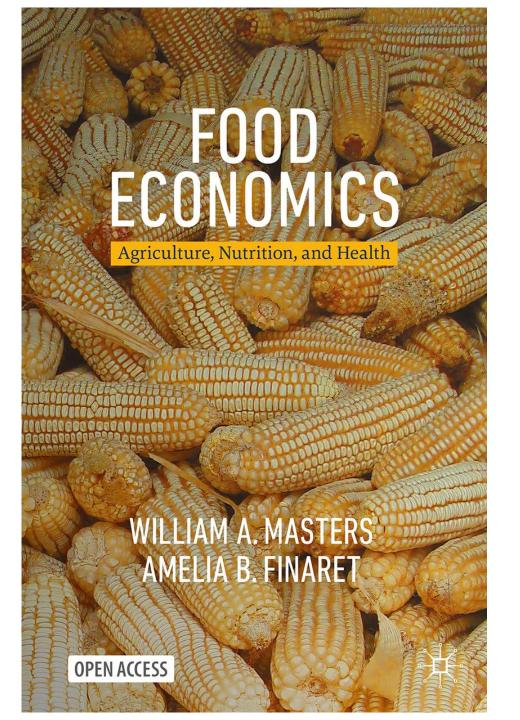
Data visualization assignments – flexible and good practice





Source: USDA, Economic Research Service and USDA, Foreign Agricultural Service analysis and forecasts using data from U.S. Department of Commerce Bureau of the Census.

- Provide link to data source, explanation for accessing data
- Depending on skill level for class, may need to keep to Excel or CSV formats of data
- Chart key data for the food economy on availability, consumption, prices, health.
- Describe the data and what the chart shows clearly and accurately.
- Not particularly conducive (again, yet?) to AI tools



A new, open access textbook

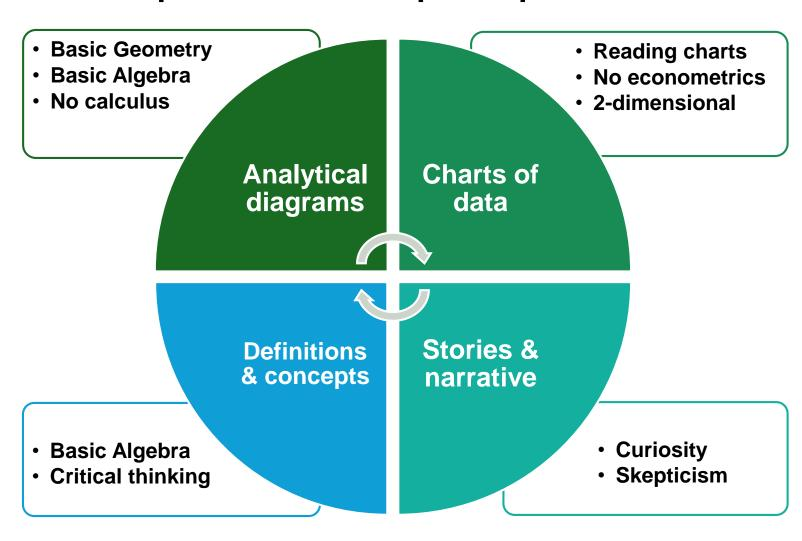
- Published in Summer of 2024 by Palgrave-Macmillan
- Open access from the Agriculture, Nutrition, and Health Academy



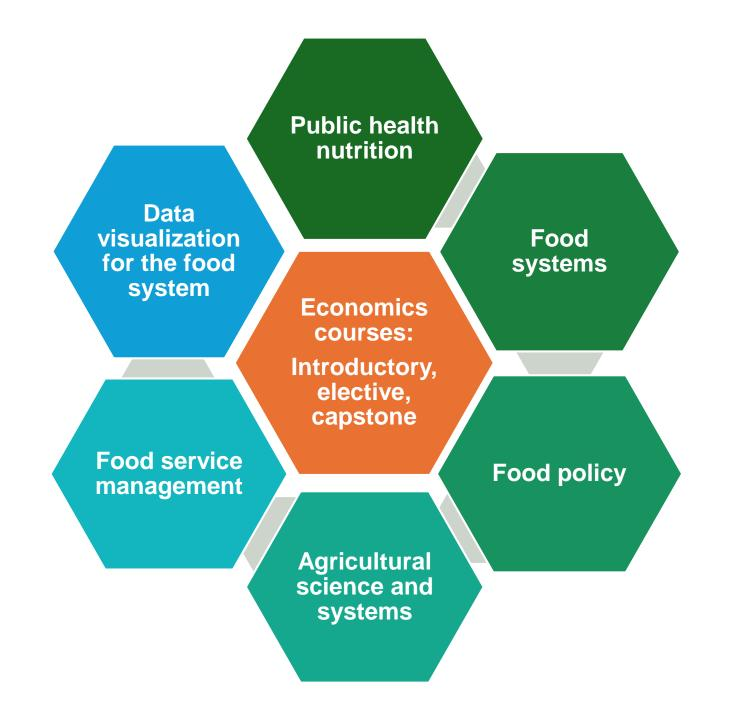
Textbook structure

- 12 Chapters, each split into two sections
- Analytical diagrams to teach economic principles
- Data visualizations to show observation of stylized facts
- Instructors can pick-andchoose which chapters are useful for their courses

Chapter content and pre-requisite skills



Types of courses or programs that could use all, parts, or sections of the book



Chapters at-a-glance

Chapters 1-6

- Introduction
 - Motivating food economics
- Individual Choices
 - Consumption and production theory
- Societal Outcomes
 - Supply, demand, trade, elasticity
- Social Welfare
 - Consumer and producer surplus, externalities
- Market Power
 - Imperfect competition, game theory
- Collective Action
 - Public goods, non-market goals

- Poverty and Risk
 - Measuring poverty, inequity, disparities, safety nets, vulnerability
- Food and Health
 - Behavioral economics, interventions
- Food in the Macroeconomy
 - National income, circular flow, recessions, unemployment, inflation
- International Development
 - Agricultural transformation, dietary transition, urbanization
- From Local to Global
 - International trade, globalization, storage, value chains
- The Future of Food
 - Agribusiness and agroecology, food environments

Introductory/Intermediate Microeconomics

Chapters 1-6

- Introduction
 - Motivating food economics
- Individual Choices
 - Consumption and production theory
- Societal Outcomes
 - Supply, demand, trade, elasticity
- Social Welfare
 - Consumer and producer surplus, externalities
- Market Power
 - Imperfect competition, game theory
- Collective Action
 - Public goods, non-market goals

- Poverty and Risk
 - Measuring poverty, inequity, disparities, safety nets, vulnerability
- Food and Health
 - Behavioral economics, interventions
- Food in the Macroeconomy
 - National income, circular flow, recessions, unemployment, inflation
- International Development
 - Agricultural transformation, dietary transition, urbanization
- From Local to Global
 - International trade, globalization, storage, value chains
- The Future of Food
 - Agribusiness and agroecology, food environments

An agribusiness focus

Chapters 1-6

- Introduction
 - Motivating food economics
- Individual Choices
 - Consumption and production theory
- Societal Outcomes
 - Supply, demand, trade, elasticity
- Social Welfare
 - Consumer and producer surplus, externalities
- Market Power
 - Imperfect competition, game theory
- Collective Action
 - Public goods, non-market goals

- Poverty and Risk
 - Measuring poverty, inequity, disparities, safety nets, vulnerability
- Food and Health
 - Behavioral economics, interventions
- Food in the Macroeconomy
 - National income, circular flow, recessions, unemployment, inflation
- International Development
 - Agricultural transformation, dietary transition, urbanization
- From Local to Global
 - International trade, globalization, storage, value chains
- The Future of Food
 - Agribusiness and agroecology, food environments

An agricultural sciences and policy focus

Chapters 1-6

- Introduction
 - Motivating food economics
- Individual Choices
 - Consumption and production theory
- Societal Outcomes
 - Supply, demand, trade, elasticity
- Social Welfare
 - Consumer and producer surplus, externalities
- Market Power
 - Imperfect competition, game theory
- Collective Action
 - Public goods, non-market goals

- Poverty and Risk
 - Measuring poverty, inequity, disparities, safety nets, vulnerability
- Food and Health
 - Behavioral economics, interventions
- Food in the Macroeconomy
 - National income, circular flow, recessions, unemployment, inflation
- International Development
 - Agricultural transformation, dietary transition, urbanization
- From Local to Global
 - International trade, globalization, storage, value chains
- The Future of Food
 - Agribusiness and agroecology, food environments

A public health focus

Chapters 1-6

- Introduction
 - Motivating food economics
- Individual Choices
 - Consumption and production theory
- Societal Outcomes
 - Supply, demand, trade, elasticity
- Social Welfare
 - Consumer and producer surplus, externalities
- Market Power
 - Imperfect competition, game theory
- Collective Action
 - Public goods, non-market goals

- Poverty and Risk
 - Measuring poverty, inequity, disparities, safety nets, vulnerability
- Food and Health
 - Behavioral economics, interventions
- Food in the Macroeconomy
 - National income, circular flow, recessions, unemployment, inflation
- International Development
 - Agricultural transformation, dietary transition, urbanization
- From Local to Global
 - International trade, globalization, storage, value chains
- The Future of Food
 - Agribusiness and agroecology, food environments

A data visualization focus

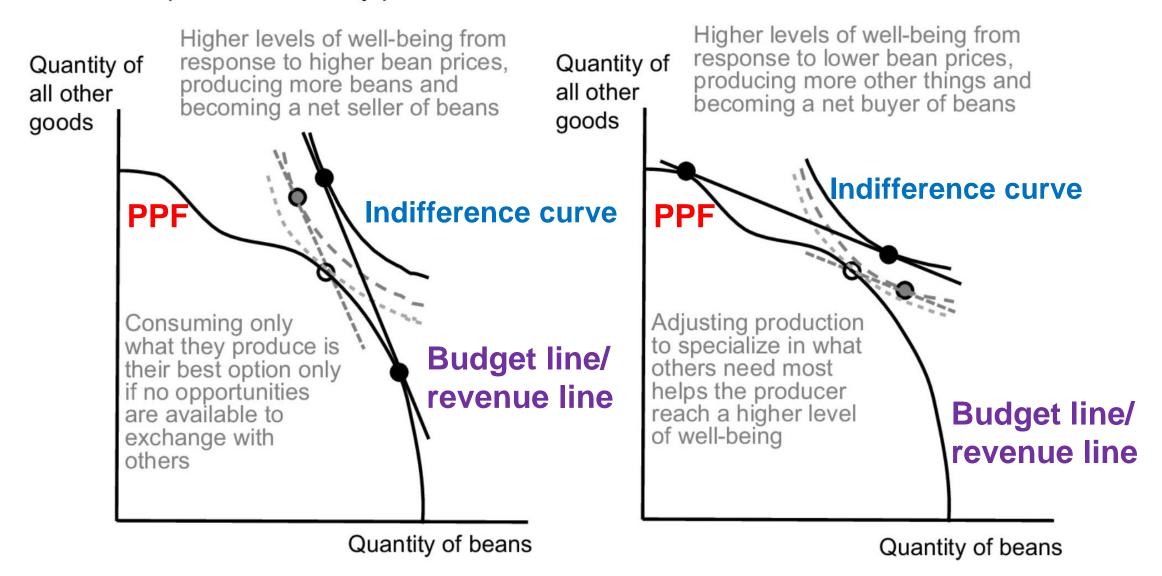
Chapters 1-6

- Introduction
 - Motivating food economics
- Individual Choices
 - Consumption and production theory
- Societal Outcomes
 - Supply, demand, trade, elasticity
- Social Welfare
 - Consumer and producer surplus, externalities
- Market Power
 - Imperfect competition, game theory
- Collective Action
 - Public goods, non-market goals

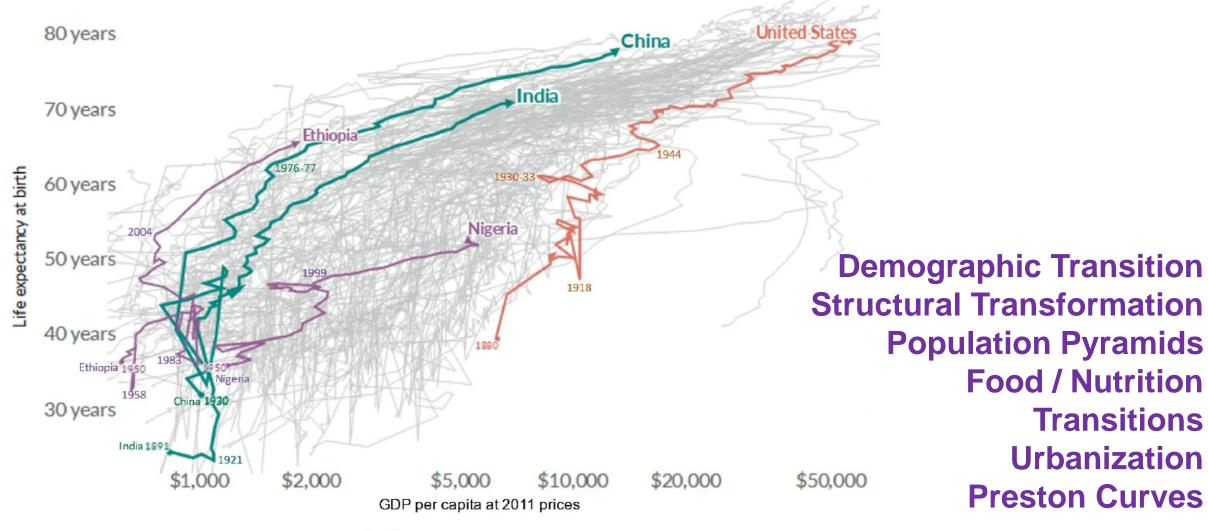
- Poverty and Risk
 - Measuring poverty, inequity, disparities, safety nets, vulnerability
- Food and Health
 - Behavioral economics, interventions
- Food in the Macroeconomy
 - National income, circular flow, recessions, unemployment, inflation
- International Development
 - Agricultural transformation, dietary transition, urbanization
- From Local to Global
 - International trade, globalization, storage, value chains
- The Future of Food
 - Agribusiness and agroecology, food environments

Example diagrams from Chapter 2 – annotated for clarity

Almost all agricultural households find it attractive to sell or buy some of the products that they produce on the farm



Example chart from Chapter 10 – Preston Curve



Source: Reproduced from Max Roser, Esteban Ortiz-Ospina and Hannah Ritchie [2019], Our World in Data: Life Expectancy, using data from diverse sources. Other countries can be shown by modifying https://ourworldindata.org/grapher/life-expectancy-vs-gdp-per-capita







Thank you

Amelia B. Finaret, PhD RD LDN
Associate Professor of Global Health and Economics
Allegheny College | afinaret@allegheny.edu
Meadville, PA USA